



Scheme Advisory Board Meeting Update:

3 October 2019



- TPR 2018 Survey Results
- Data





Commentary and Full Results

Meetings

- Fire schemes less likely to meet quarterly

- Risk
 - Still less likely to have risk management processes (although also noted to have made significant improvement!)
 - Less likely to review quarterly
- Administration
 - Most likely not to have administration as part of agenda



Commentary and Full Results

- Data
 - Noted more likely to have timely and accurate data
 - -9% of Fire had <u>never</u> done a data review
- Skills and Resources
 - Fire schemes reported an increase in knowledge and resources
 - Access to knowledge and skills increased from 36% in 2015 to 98% in 2018



Commentary and Full Results

- Breaches
 - 89% of those missing ABS deadline did not make a breach of law report
 - Of 17% breach of law identified only 2% reported as material





Investment

Comment & Analysis

Special Features

LAW & REGULATION

Home

Half of public sector pension boards meet fewer than four times a year

Law & Regulation

DC & Auto-enrolment

By Stephanie Hawthorne | July 26, 2019

DB & Derisking

On the go: Only half of public sector schemes held four or more pension board meetings in the previous 12 months, the Pensions Regulator has found.

In its recently published commentary on its 'Public service governance and administration survey 2018', the watchdog stressed that it expects scheme governing bodies to meet at least quarterly.

TPR expressed its concern that irregular meetings may be an indicator of poorly governed schemes.

"We note that fire schemes had both infrequent meetings and were the most likely cohort to postpone meetings," the report stated, adding that the regulator expects to see an improvement in this area.

Most Viewed

The end is nigh for DB pensions

High Court reviews government handling of equalisation

MPS surplus share uplift would not be 'transformational', say trustees

Critics rebuke Hancock's 'narrow' NHS pension consultation

Lancashire hails portfolio's positive impact on local area

Vassos Vassou, senior trustee representative at Dalriada Trustees, said the regulator is right to advise that scheme governing bodies meet quarterly, if not more often.

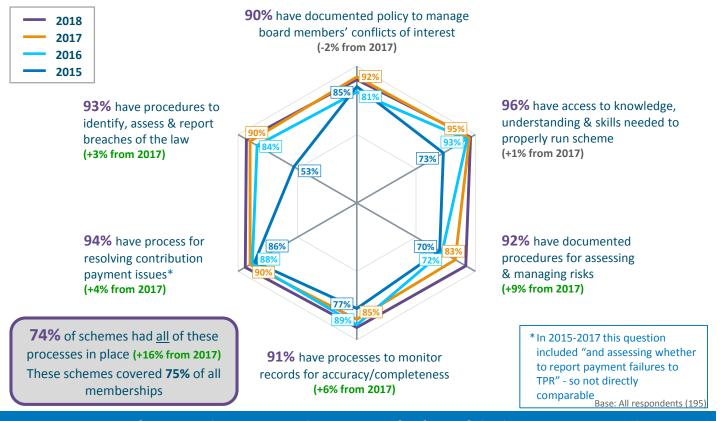
Trustees or pension board members who frequently attend board meetings are better placed to make timely decisions, he said.

"Those who meet less are more likely to miss important opportunities. Schemes who host irregular meetings often find that they gradually let go of the reins, which leads to schemes being run by their advisers instead," he said.



"We note that fire schemes had both infrequent meetings and were the most likely cohort to postpone meetings," the report stated, adding that the regulator expects to see an improvement in this area.

Key processes



PSPS performance has improved since 2017 for four of the key processes, and three-quarters of schemes now have <u>all</u> of them in place (63% in fire schemes)

8

Firefighters key notes



- Only 63% have all 6 key processes in place, but this is still a significant improvement (41% in 2017)
- Increases in proportion with risk register (+18%) and procedures for assessing/managing risks (+17%)
- Least likely to have cyber controls in place (85%), but 48% experienced attacks/breaches and a third of these reported a negative impact
- 78% met ABS deadline for all active members but only 11% of those missing deadline reported it to TPR
- While 17% identified non-ABS breaches of law, only 2% reported these to TPR

These slides remain the property of The Pensions Regulator and their content should not be altered on reproduction.



Key processes (by size within scheme type)



Key processes by whether above/below median number of memberships for that scheme type

	Firefighters		Police	
Proportion of schemes with	Median or below	Above median	Median or below	Above median
Documented policy to manage board members' conflicts of interest	87%	83%	91%	90%
Access to knowledge, understanding & skills needed to properly run scheme	96%	100%	87%	100%
Documented procedures for accessing and managing risks	78%	83%	91%	95%
Processes to monitor scheme records for accuracy/completeness	87%	83%	87%	90%
Process for resolving contribution payment issues	83%	87%	91%	100%
Procedures to identify, assess and report breaches of the law	87%	91%	87%	100%
Net: All these processes in place	61%	65%	65%	81%

Base: All respondents

Other: Median or below (6), Above median (5); Firefighters: Median or below (23), Above median (23);

Local Government: Median or below (46), Above median (48); Police: Median or below (23), Above median (21)

The link between key processes and size is evident for all scheme types other than firefighters

Assessing & managing risk

Proportion of schemes that...

	All Schemes	Fire- fighters
Have documented procedures for assessing and managing risk	92% (+9%)	80% (+17%)
Have a risk register	94% (+6%)	87% (+18%)
Have reviewed the scheme's exposure to new and existing risks <u>at least every quarter</u> (in the last 12 months)	52% (+3%)	24% (-11%)

Pension board meetings in the last 12 months

		Fire-fighters	All schemes
Scheduled to take place	Mean	3.0	3.6
	4+ in last year	41%	64%
Actually took place	Mean	2.5	3.4
	4+ in last year	20%	50%
Attended by scheme	Mean	2.3	3.1
manager or representative	4+ in last year	17%	46%
% of scheduled meetings that took place (mean)		85%	93%
% of meetings taking place attended by scheme manager/representative (mean)		89%	93%

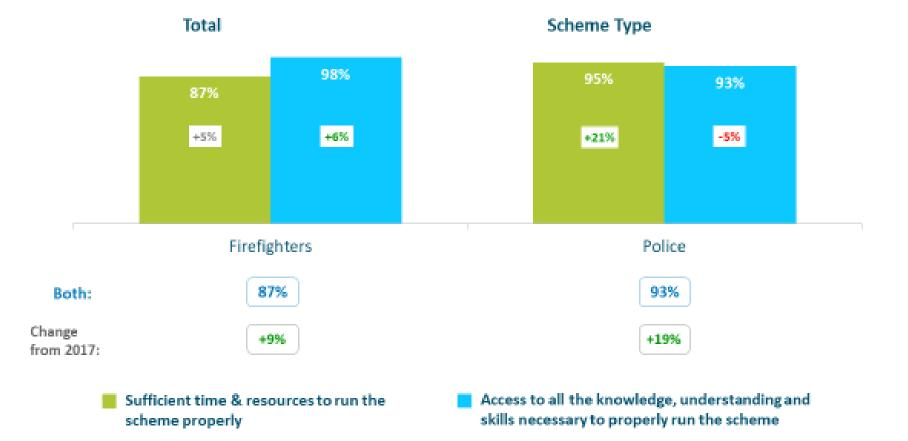
Firefighters' schemes held board meetings less regularly than other scheme types, with an average of 2.5 in the last 12 months (and only 20% had 4 or more)



Knowledge & Understanding (1)



Do the scheme manager and pension board have ...?





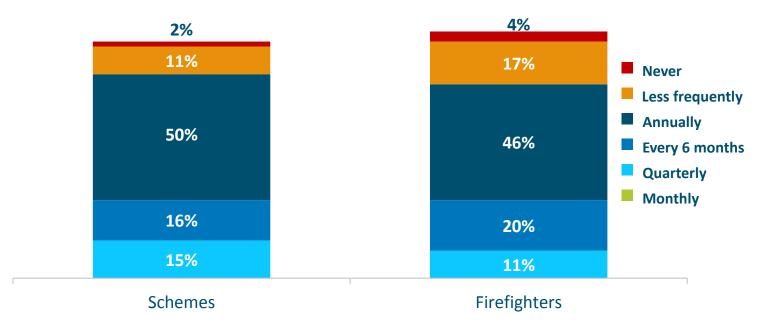


What are the main three barriers to improving the governance and administration of your scheme over the next 12 months?

	Fire- fighters	Police
Complexity of the scheme	83%	75%
Lack of resources or time	54%	41%
Volume of changes required to comply with legislation	46%	55%
Recruitment, training & retention of staff & knowledge	37%	25%
Employer compliance	0%	2%
Issues with systems (IT, payroll, administration systems, etc)	26%	14%
Lack of knowledge, effectiveness or leadership among key personnel	4%	9%
Poor communications between key personnel	0%	2%
Other barriers	2%	5%
There are no barriers	2%	5%

Evaluating the pension board

How often does the scheme manager or pension board carry out an evaluation of the knowledge, understanding and skills of the board as a whole in relation to running the scheme?





Risk Management

4.2 Managing risk

Around nine in ten schemes (92%) had documented procedures for assessing and managing risk. Every 'Other' scheme had these in place (100%), but Firefighters' schemes were least likely to do so (80%).

Figure 4.2.1 Proportion of schemes with documented procedures for assessing and managing risk



All respondents (Base, Don't know, Did not answer question) - Schemes (195, 2%, 1%), Memberships (195, 0%, 0%), Other (11, 0%, 0%), Firefighters (46, 4%, 0%), Local Government (94, 1%, 1%), Police (44, 0%, 0%)

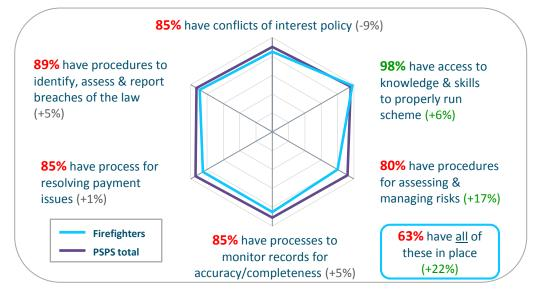
The most significant improvements since 2017 were seen in relation to Firefighters' and 'Other' schemes. However, Firefighters' schemes were still less likely to have risk management processes than the other types of public service scheme, and the proportion that had reviewed their risk exposure at least quarterly fell in 2018 (24%, down from 35% in 2017).

Table 4.2.1 Proportion of schemes with documented procedures for assessing and managing risk – Time series

	Total		Scheme Type			
	schemes	Other	Firefighters	Local Govt	Police	
PSPS Survey 2018	92%	100%	80%	96%	93%	
PSPS Survey 2017	83%	82%	63%	93%	84%	
PSPS Survey 2016	72%	91%	44%	92%	51%	
PSPS Survey 2015	70%	100%	36%	79%	82%	

Firefighters schemes

Green/red figures indicate result is higher/lower than PS total (any difference) Bracketed figures on chart refer to % change from 2017 survey (statistically significant changes highlighted green/red)



Scheme governance



- had at least 4 board meetings in 20% last 12 months
- of board meetings were attended by 89% scheme manager or their representative (mean)

Annual benefit statements



- report that all active members received ABS on time
- of those missing ABS deadline 11% reported it to TPR
- report that **all** ABS sent out 93% contained all the data required

Internal controls

- 87% of schemes have a risk register
- reviewed exposure to new & existing risks 24% at least quarterly
- **85%** have any cyber risk controls
- identified breaches of the law in last 12 17% months (vs. 30% overall)*
- reported any breaches to TPR in last 12 2% months (vs. 11% overall)*

* Excludes BoL relating to ABS

Data & record keeping

- of schemes report that 90%+ of employers 83% provide timely data
- report that 90%+ of employers provide 76% accurate & complete data
- have completed a data review in last 12 78% months
- 73%
- of those reviewing common data identified issues
- of those reviewing scheme-specific data 79% identified issues

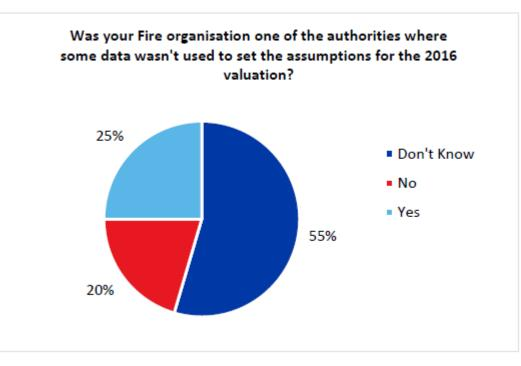


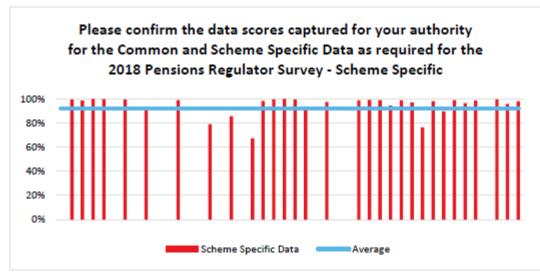
Is there an appropriate focus on data?

- Last year TPR introduced mandatory scheme specific data scores.
- Benchmark survey results showed a high return of FRAs confident in their data, yet 55% answered 'don't know' on <u>valuation exclusions</u>?

LGA Data Scoring Guidance TPR Data Measuring Guidance









• Fire Data Scoring – Accuracy Weighting

Data Score	85
Data as expected	0 = Processes in place 5 = No Processes in place
Process for two pension entitlement	5
Special 2006 data held on system	1
Process to identify reason for APBs	5
Consistency	
Administrator tolerance for +/- % pay change	0
Validation	
Monthly reconciliation	5
Number of returns to employer	2
Member queries after comms exercise (ie ABS)	3
Accuracy	3 %
Scaled Score	82.45